


## **Publication 521**

Cat. No. 15040E

# Moving **Expenses**

For use in preparing **2013** Returns



Get forms and other Information faster and easier by:

Internet IRS.gov

#### Contents

What's New
Reminders
Introduction
Who Can Deduct Moving Expenses
Deductible Moving Expenses
Nondeductible Expenses
Reimbursements
How and When To Report 1
Illustrated Example 13
Members of the Armed Forces $\dots \underline{14}$
Index <u>1</u> 7

## **What's New**

**Standard mileage rate.** For 2013, the standard mileage rate for using your vehicle to move to a new home is 24 cents per mile. See <u>Travel by car</u> under <u>Deductible Moving Expenses</u>.

## Reminders

**Future developments.** For the latest information about developments related to Publication 521, such as legislation enacted after it was published, go to <a href="https://www.irs.gov/pub521">www.irs.gov/pub521</a>.

Change of address. If you change your mailing address, be sure to notify the IRS using Form 8822, Change of Address. Mail it to the Internal Revenue Service Center for your old address. Addresses for the service centers are on the back of the form. If you change your business address or the identity of your responsible party, use Form 8822-B, Change of Address or Responsible Party—Business.

Photographs of missing children. The Internal Revenue Service is a proud partner with the National Center for Missing and Exploited Children. Photographs of missing children selected by the Center may appear in this publication on pages that would otherwise be blank. You can help bring these children home by looking at the photographs and calling 1-800-THE-LOST (1-800-843-5678) if you recognize a child.

## Introduction

This publication explains the deduction of certain expenses of moving to a new home because you changed job

locations or started a new job. It includes the following topics.

- Who can deduct moving expenses.
- What moving expenses are deductible.
- What moving expenses are not deductible.
- How a reimbursement affects your moving expense deduction.
- How and when to report moving expenses.
- Special rules for members of the Armed Forces.

Form 3903, Moving Expenses, is used to claim the moving expense deduction. An example of how to report your moving expenses, including a filled-in Form 3903, is shown near the end of the publication.

You may be able to deduct moving expenses whether you are self-employed or an employee. Your expenses generally must be related to starting work at your new job location. However, certain retirees and survivors may qualify to claim the deduction even though they are not starting work at a new job location. See <a href="https://www.who.com/w

**Recordkeeping.** It is important to maintain an accurate record of expenses you paid to move. You should save items such as receipts, bills, cancelled checks, credit card statements, and mileage logs. Also, you should save your Form W-2 and statements of reimbursement from your employer.

**Comments and suggestions.** We welcome your comments about this publication and your suggestions for future editions.

You can write to us at the following address:

Internal Revenue Service Tax Forms and Publications Division 1111 Constitution Ave. NW, IR-6526 Washington, DC 20224

We respond to many letters by telephone. Therefore, it would be helpful if you would include your daytime phone number, including the area code, in your correspondence.

You can send your comments from <a href="www.irs.gov/formspubs/">www.irs.gov/formspubs/</a>. Click on "More Information" and then on "Comment on Tax Forms and Publications".

Although we cannot respond individually to each comment received, we do appreciate your feedback and will consider your comments as we revise our tax products.

*Ordering forms and publications.* Visit <u>www.irs.gov/formspubs/</u> to download forms and publications, call 1-800-TAX-FORM (1-800-829-3676), or write to the address below and receive a response within 10 days after your request is received.

Internal Revenue Service 1201 N. Mitsubishi Motorway Bloomington, IL 61705-6613 *Tax questions.* If you have a tax question, check the information available on IRS.gov or call 1-800-829-1040. We cannot answer tax questions sent to either of the above addresses.

#### **Useful Items**

You may want to see:

#### **Publication**

□ 3 Armed Forces' Tax Guide

#### Forms (and Instructions)

- □ 1040 U.S. Individual Income Tax Return
   □ 1040X Amended U.S. Individual Income Tax Return
   □ 3903 Moving Expenses
   □ 8822 Change of Address
- □ 8822–B Change of Address or Responsible Party-Business

See <u>How To Get Tax Help</u>, near the end of this publication, for information about getting the publications and the forms listed above.

# Who Can Deduct Moving Expenses

You can deduct your moving expenses if you meet all three of the following requirements.

- Your move is closely related to the start of work.
- You meet the distance test.
- You meet the time test.

After you have read these rules, you may want to use *Figure B* to help you decide if you can deduct your moving expenses.

Retirees, survivors, and Armed Forces members. Different rules may apply if you are a member of the Armed Forces or a retiree or survivor moving to the United States. These rules are discussed later in this publication.

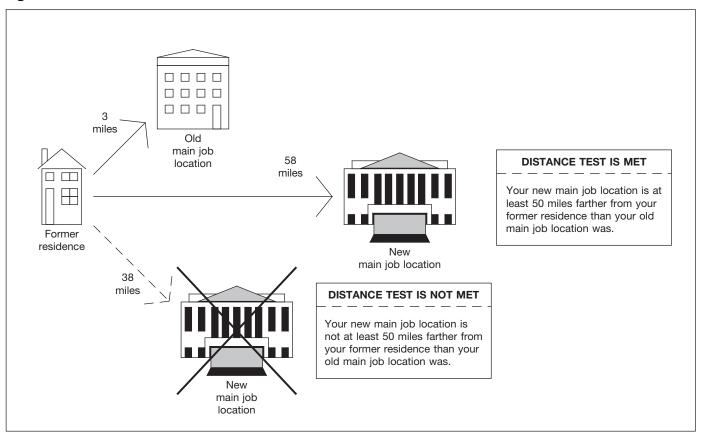
#### Move Related to Start of Work

Your move must be closely related, both in time and in place, to the start of work at your new job location.

Closely related in time. In most cases, you can consider moving expenses incurred within 1 year from the date you first reported to work at the new location as closely related in time to the start of work. It is not necessary that you arrange to work before moving to a new location, as long as you actually go to work in that location.

If you do not move within 1 year of the date you begin work, you ordinarily cannot deduct the expenses unless you can show that circumstances existed that prevented the move within that time.

Figure A. Illustration of Distance Test



**Example.** Your family moved more than a year after you started work at a new location. You delayed the move for 18 months to allow your child to complete high school. You can deduct your moving expenses.

Closely related in place. You can generally consider your move closely related in place to the start of work if the distance from your new home to the new job location is not more than the distance from your former home to the new job location. If your move does not meet this requirement, you may still be able to deduct moving expenses if you can show that:

- You are required to live at your new home as a condition of your employment, or
- You will spend less time or money commuting from your new home to your new job location.

**Home defined.** Your home means your main home (residence). It can be a house, apartment, condominium, houseboat, house trailer, or similar dwelling. It does not include other homes owned or kept up by you or members of your family. It also does not include a seasonal home,

such as a summer beach cottage. Your former home means your home before you left for your new job location. Your new home means your home within the area of your new job location.

**Retirees or survivors.** You may be able to deduct the expenses of moving to the United States or its possessions even though the move is not related to the start of work at a new job location. You must have worked outside the United States or be a survivor of someone who did. See <u>Retirees or Survivors Who Move to the United States</u>, later.

## **Distance Test**

Your move will meet the distance test if your new main job location is at least 50 miles farther from your former home than your old main job location was from your former home. For example, if your old main job location was 3 miles from your former home, your new main job location must be at least 53 miles from that former home. You can use *Worksheet 1* to see if you meet this test.

Publication 521 (2013) Page 3

#### Worksheet 1. Distance Test

	Note. Members of the Armed Forces may not have to meet this test. See <u>Members of the Armed Forces</u> .		
1.	Enter the number of miles from your old home to your new workplace	1.	miles
2.	Enter the number of miles from your old home to your old workplace	2.	miles
3.	Subtract line 2 from line 1. If zero or less, enter -0	3.	miles
4.	Is line 3 at least 50 miles?  ☐ Yes. You meet this test.  ☐ No. You do not meet this test. You cannot deduct your moving expenses.		

The distance between a job location and your home is the shortest of the more commonly traveled routes between them. The distance test considers only the location of your former home. It does not take into account the location of your new home. See Figure A, earlier.

*Example.* You moved to a new home less than 50 miles from your former home because you changed main job locations. Your old main job location was 3 miles from your former home. Your new main job location is 60 miles from that home. Because your new main job location is 57 miles farther from your former home than the distance from your former home to your old main job location, you meet the distance test.

**First job or return to full-time work.** If you go to work full time for the first time, your place of work must be at least 50 miles from your former home to meet the distance test.

If you go back to full-time work after a substantial period of part-time work or unemployment, your place of work also must be at least 50 miles from your former home.

**Armed Forces.** If you are in the Armed Forces and you moved because of a permanent change of station, you do not have to meet the distance test. See <u>Members of the Armed Forces</u>, later.

**Main job location.** Your main job location is usually the place where you spend most of your working time. This could be your office, plant, store, shop, or other location. If there is no one place where you spend most of your working time, your main job location is the place where your

work is centered, such as where you report for work or are otherwise required to "base" your work.

**Union members.** If you work for several employers on a short-term basis and you get work under a union hall system (such as a construction or building trades worker), your main job location is the union hall.

**More than one job.** If you have more than one job at any time, your main job location depends on the facts in each case. The more important factors to be considered are:

- The total time you spend at each place,
- The amount of work you do at each place, and
- How much money you earn at each place.

#### **Time Test**

To deduct your moving expenses, you also must meet one of the following two time tests.

- The time test for employees.
- The time test for self-employed persons.

Both of these tests are explained below. See Table 1, below, for a summary of these tests.

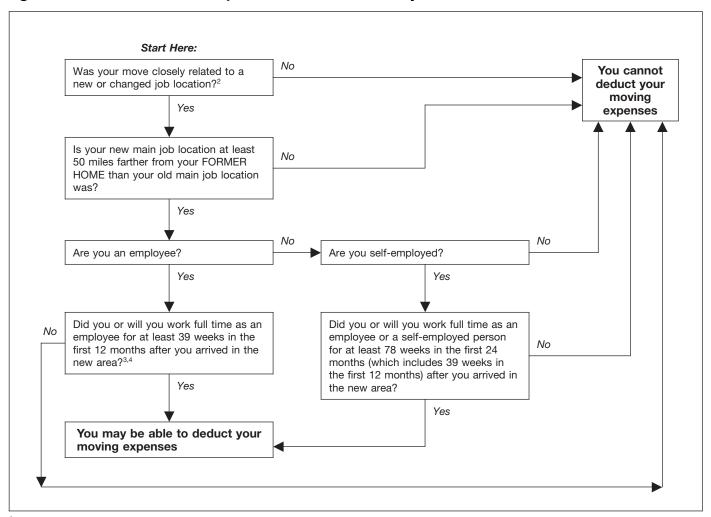
You can deduct your moving expenses before you meet either of the time tests. See <u>Time Test Not Yet Met</u>, later.

Table 1. Satisfying the Time Test for Employees and Self-Employed Persons

IF you are	THEN you satisfy the time test by meeting the
an employee	39-week test for employees.
self-employed	78-week test for self-employed persons.
both self-employed and an employee at the same time	78-week test for a self-employed person or the 39-week test for an employee. Your principal place of work determines which test applies.
both self-employed and an employee, but unable to satisfy the 39-week test for employees	78-week test for self-employed persons.

Page 4 Publication 521 (2013)

Figure B. Can You Deduct Expenses for a Non-Military Move Within the United States?



<sup>&</sup>lt;sup>1</sup> Military persons should see *Members of the Armed Forces*, later, for special rules that apply to them.

## **Time Test for Employees**

If you are an employee, you must work full time for at least 39 weeks during the first 12 months after you arrive in the general area of your new job location (39-week test). Full-time employment depends on what is usual for your type of work in your area.

For purposes of this test, the following four rules apply.

- You count only your full-time work as an employee, not any work you do as a self-employed person.
- You do not have to work for the same employer for all 39 weeks.
- You do not have to work 39 weeks in a row.
- You must work full time within the same general commuting area for all 39 weeks.

**Temporary absence from work.** You are considered to have worked full time during any week you are temporarily absent from work because of illness, strikes, lockouts, lay-

offs, natural disasters, or similar causes. You are also considered to have worked full time during any week you are absent from work for leave or vacation provided for in your work contract or agreement.

**Seasonal work.** If your work is seasonal, you are considered to be working full time during the off-season only if your work contract or agreement covers an off-season period of less than 6 months. For example, a school teacher on a 12-month contract who teaches on a full-time basis for more than 6 months is considered to have worked full time for the entire 12 months.

## **Time Test for Self-Employed Persons**

If you are self-employed, you must work full time for at least 39 weeks during the first 12 months and for a total of at least 78 weeks during the first 24 months after you arrive in the general area of your new job location (78-week test).

Publication 521 (2013) Page 5

<sup>&</sup>lt;sup>2</sup> Your move must be closely related to the start of work at your new job location. See Move Related to Start of Work, earlier.

<sup>&</sup>lt;sup>3</sup> If you deduct expenses and do not meet this test later, you must either file an amended tax return or report your moving expense deduction as other income. See *Time test not yet met*, later.

<sup>&</sup>lt;sup>4</sup> If you became self-employed during the first 12 months, answer YES if your time as a full-time employee added to your time as a self-employed person equals or will equal at least 78 weeks in the first 24 months (including 39 weeks in the first 12 months) after you arrived in the new area.

For purposes of the time test for self-employed persons, the following three rules apply.

- You count any full-time work you do either as an employee or as a self-employed person.
- You do not have to work for the same employer or be self-employed in the same trade or business for the 78 weeks.
- You must work within the same general commuting area for all 78 weeks.

Example. You are a self-employed accountant who moves from Atlanta to New York City, and begin to work there on December 1, 2013. You pay moving expenses in 2013 and 2014 in connection with this move. On April 15, 2014, when you file your income tax return for the year 2013, you have been performing services as a self-employed individual on a full-time basis in New York City for approximately 20 weeks. Although you have not satisfied the 78-week employment condition at this time, you can deduct your 2013 moving expenses on your 2013 income tax return as there is still sufficient time remaining before December 1, 2015, to satisfy such condition. You can deduct any moving expenses you pay in 2014 on your 2014 income tax return even if you have not met the 78-week test. You have until December 1, 2015, to satisfy this requirement.

**Self-employment.** You are self-employed if you work as the sole owner of an unincorporated business or as a partner in a partnership carrying on a business. You are not considered self-employed if you are semi-retired, are a part-time student, or work only a few hours each week.

**Full-time work.** You can count only those weeks during which you work full time as a week of work. Whether you work full time during any week depends on what is usual for your type of work in your area. For example, you are a self-employed dentist and maintain office hours 4 days a week. You are considered to perform services full time if maintaining office hours 4 days a week is not unusual for other self-employed dentists in your area.

**Temporary absence from work.** You are considered to be self-employed on a full-time basis during any week you are temporarily absent from work because of illness, strikes, natural disasters, or similar causes.

**Seasonal trade or business.** If your trade or business is seasonal, the off-season weeks when no work is required or available may be counted as weeks during which you worked full time. The off-season must be less than 6 months and you must work full time before and after the off-season.

**Example.** You own and operate a motel at a beach resort. The motel is closed for 5 months during the off-season. You work full time as the operator of the motel before and after the off-season. You are considered self-employed on a full-time basis during the weeks of the off-season

If you were both an employee and self-employed, see <u>Table 1</u> earlier, for the requirements.

**Example.** Justin quit his job and moved from the east coast to the west coast to begin a full-time job as a cabinet-maker for C and L Cabinet Shop. He generally worked at the shop about 40 hours each week. Shortly after the move, Justin also began operating a cabinet-installation business from his home for several hours each afternoon and all day on weekends. Because Justin's principal place of business is the cabinet shop, he can satisfy the time test by meeting the 39-week test.

If Justin is unable to satisfy the requirements of the 39-week test during the 12-month period immediately following his arrival in the general location of his new principal place of work, he can satisfy the 78-week test.

#### Joint Return

If you are married, file a joint return, and both you and your spouse work full-time, either of you can satisfy the full-time work test. However, you cannot add the weeks your spouse worked to the weeks you worked to satisfy that test.

#### **Time Test Not Yet Met**

You can deduct your moving expenses on your 2013 tax return even though you have not met the time test by the date your 2013 return is due. You can do this if you expect to meet the 39-week test in 2014 or the 78-week test in 2014 or 2015.

If you do not deduct your moving expenses on your 2013 return, and you later meet the time test, you can file an amended return for 2013 to take the deduction. See *When To Deduct Expenses* later, for more details.

**Failure to meet the time test.** If you deduct moving expenses but do not meet the time test in 2014 or 2015, you must either:

- Report your moving expense deduction as other income on your Form 1040 for the year you cannot meet the test, or
- Use Form 1040X to amend your 2013 return, figuring your tax without the moving expense deduction.

**Example.** You arrive in the general area of your new job location, as an employee, on September 15, 2013. You deduct your moving expenses on your 2013 return, the year of the move, even though you have not yet met the time test by the date your return is due. If you do not meet the 39-week test during the 12-month period following your arrival in the general area of your new job location, you must either:

- Report your moving expense deduction as other income on your Form 1040 for 2014, or
- Use Form 1040X to amend your 2013 return, figuring your tax without the moving expense deduction.

## **Exceptions to the Time Test**

You do not have to meet the time test if one of the following applies.

- You are in the Armed Forces and you moved because of a permanent change of station. See Members of the Armed Forces, later.
- Your main job location was outside the United States and you moved to the United States because you retired. See Retirees or Survivors Who Move to the United States, later.
- You are the survivor of a person whose main job location at the time of death was outside the United States. See Retirees or Survivors Who Move to the United States, later.
- Your job at the new location ends because of death or disability.
- You are transferred for your employer's benefit or laid off for a reason other than willful misconduct. For this exception, you must have obtained full-time employment and you must have expected to meet the test at the time you started the job.

## **Retirees or Survivors Who Move to** the United States

If you are a retiree who was working abroad or a survivor of a decedent who was working abroad and you move to the United States or one of its possessions, you do not have to meet the time test, discussed earlier. However, you must meet the requirements discussed below under Retirees who were working abroad or Survivors of decedents who were working abroad.



If you are living in the United States, retire, and then move and remain retired, you cannot claim a CAUTION moving expense deduction for that move.

United States defined. For this section of this publication, the term "United States" includes the possessions of the United States.

Retirees who were working abroad. You can deduct moving expenses for a move to a new home in the United States when you permanently retire. However, both your former main job location and your former home must have been outside the United States.

Permanently retired. You are considered permanently retired when you cease gainful full-time employment or self-employment. If, at the time you retire, you intend your retirement to be permanent, you will be considered retired even though you later return to work. Your intention to retire permanently may be determined by:

- Your age and health,
- The customary retirement age for people who do similar work.

- Whether you receive retirement payments from a pension or retirement fund, and
- The length of time before you return to full-time work.

**Decedents.** Qualified deductible moving expenses are allowed on a final return (Form 1040 or 1040NR) when a taxpayer has moved and dies within the same calendar year. The personal representative filing on behalf of that taxpayer should complete and attach Form 3903 to the final return.

A personal representative can be an executor, administrator, or anyone who is in charge of the deceased person's property. For more information, see Publication 559, Survivors, Executors, and Administrators.

Survivors of decedents who were working abroad. If you are the spouse or the dependent of a person whose main job location at the time of death was outside the United States, you can deduct moving expenses if the following five requirements are met.

- The move is to a home in the United States.
- The move begins within 6 months after the decedent's death. (When a move begins is described below.)
- The move is from the decedent's former home.
- The decedent's former home was outside the United States.
- The decedent's former home was also your home.

When a move begins. A move begins when one of the following events occurs.

- You contract for your household goods and personal effects to be moved to your home in the United States, but only if the move is completed within a reasonable
- Your household goods and personal effects are packed and on the way to your home in the United States.
- You leave your former home to travel to your new home in the United States.

## **Deductible Moving Expenses**

If you meet the requirements discussed earlier under Who Can Deduct Moving Expenses, you can deduct the reasonable expenses of:

- Moving your household goods and personal effects (including in-transit or foreign-move storage expenses), and
- Traveling (including lodging but not meals) to your new home.



You cannot deduct any expenses for meals.

**Publication 521 (2013)** Page 7 Reasonable expenses. You can deduct only those expenses that are reasonable for the circumstances of your move. For example, the cost of traveling from your former home to your new one should be by the shortest, most direct route available by conventional transportation. If during your trip to your new home, you stop over, or make side trips for sightseeing, the additional expenses for your stopover or side trips are not deductible as moving expenses.

**Example.** Beth's employer transferred her from Boston, Massachusetts, to Buffalo, New York. On her way to Buffalo, Beth drove into Canada to visit the Toronto Zoo. Since Beth's excursion into Canada was away from the usual Boston-Buffalo route, the expenses paid or incurred for the excursion are not deductible. Beth can only deduct what it would have cost to drive directly from Boston to Buffalo. Likewise, Beth cannot deduct any expenses, such as the cost of a hotel room, caused by the delay for sightseeing.

**Travel by car.** If you use your car to take yourself, members of your household, or your personal effects to your new home, you can figure your expenses by deducting either:

- Your actual expenses, such as the amount you pay for gas and oil for your car, if you keep an accurate record of each expense, or
- The standard mileage rate of 24 cents per mile.

Whether you use actual expenses or the standard mileage rate to figure your expenses, you can deduct the parking fees and tolls you pay to move. You cannot deduct any part of general repairs, general maintenance, insurance, or depreciation for your car.

**Member of your household.** You can deduct moving expenses you pay for yourself and members of your household. A member of your household is anyone who has both your former and new home as his or her home. It does not include a tenant or employee, unless that person is your dependent.

## Moves to Locations in the United States

If you meet the requirements under *Who Can Deduct Moving Expenses*, earlier, you can deduct expenses for a move to the area of a new main job location within the United States or its possessions. Your move may be from one U.S. location to another or from a foreign country to the United States.

Household goods and personal effects. You can deduct the cost of packing, crating, and transporting your household goods and personal effects and those of the members of your household from your former home to your new home. For purposes of moving expenses, the term "personal effects" includes, but is not limited to, movable personal property that the taxpayer owns and frequently uses.

If you use your own car to move your things, see <u>Travel</u> by car, earlier.

You can deduct any costs of connecting or disconnecting utilities required because you are moving your household goods, appliances, or personal effects.

You can deduct the cost of shipping your car and your household pets to your new home.

You can deduct the cost of moving your household goods and personal effects from a place other than your former home. Your deduction is limited to the amount it would have cost to move them from your former home.

**Example.** Paul Brown has been living and working in North Carolina for the last 4 years. Because he has been renting a small apartment, he stored some furniture at his parents' home in Georgia. Paul got a job in Washington, DC. It cost him \$900 to move the furniture from his North Carolina apartment to Washington and \$3,000 to move the stored furniture from Georgia to Washington. It would have cost \$1,800 to ship the stored furniture from North Carolina to Washington. He can deduct only \$1,800 of the \$3,000 he paid. The amount he can deduct for moving his furniture is \$2,700 (\$900 + \$1,800).



You cannot deduct the cost of moving furniture you buy on the way to your new home.

**Storage expenses.** You can include the cost of storing and insuring household goods and personal effects within any period of 30 consecutive days after the day your things are moved from your former home and before they are delivered to your new home.

**Travel expenses.** You can deduct the cost of transportation and lodging for yourself and members of your household while traveling from your former home to your new home. This includes expenses for the day you arrive.

The day of arrival is the day you secure lodging at the new place of residence, even if the lodging is on a temporary basis.

You can include any lodging expenses you had in the area of your former home within one day after you could no longer live in your former home because your furniture had been moved.

The members of your household do not have to travel together or at the same time. However, you can only deduct expenses for one trip per person. If you use your own car, see *Travel by car*, earlier.

**Example.** In February 2013, Josh and Robyn Black moved from Minneapolis to Washington, DC, where Josh was starting a new job. Josh drove the family car to Washington, DC, a trip of 1,100 miles. His expenses were \$264.00 for mileage (1,100 miles x 24 cents per mile) plus \$40 for tolls and \$150 for lodging, for a total of \$454.00. One week later, Robyn flew from Minneapolis to Washington, DC. Her only expense was her \$400 plane ticket. The Blacks' deduction is \$854.00 (Josh's \$454.00 + Robyn's \$400).

## Moves to Locations Outside the United States

To deduct expenses for a move outside the United States, you must move to the area of a new place of work outside the United States and its possessions. You must meet the requirements under <u>Who Can Deduct Moving Expenses</u>, earlier.

**Deductible expenses.** If your move is to a location outside the United States and its possessions, you can deduct the following expenses.

- The cost of moving household goods and personal effects from your former home to your new home.
- The cost of traveling (including lodging) from your former home to your new home.
- The cost of moving household goods and personal effects to and from storage.
- The cost of storing household goods and personal effects while you are at the new job location.

The first two items were explained earlier under <u>Moves to Locations in the United States</u>. The last two items are discussed, later.

**Moving goods and effects to and from storage.** You can deduct the reasonable expenses of moving your personal effects to and from storage.

**Storage expenses.** You can deduct the reasonable expenses of storing your household goods and personal effects for all or part of the time the new job location remains your main job location.

Moving expenses allocable to excluded foreign income. If you live and work outside the United States, you may be able to exclude from income part or all of the income you earn in the foreign country. You may also be able to claim a foreign housing exclusion or deduction. If you claim the foreign earned income or foreign housing exclusion, you cannot deduct the part of your moving expenses that relates to the excluded income.

Publication 54, Tax Guide for U.S. Citizens and Resident Aliens Abroad, explains how to figure the part of your moving expenses that relates to excluded income. You can get the publication from most U.S. embassies and consulates, or see <u>How To Get Tax Help</u> at the end of this publication.

## **Nondeductible Expenses**

You cannot deduct the following items as moving expenses.

- Any part of the purchase price of your new home.
- Car tags.
- Driver's license.

- Expenses of buying or selling a home (including closing costs, mortgage fees, and points).
- Expenses of entering into or breaking a lease.
- Home improvements to help sell your home.
- Loss on the sale of your home.
- Losses from disposing of memberships in clubs.
- Mortgage penalties.
- Pre-move househunting expenses.
- Real estate taxes.
- Refitting of carpet and draperies.
- Return trips to your former residence.
- Security deposits (including any given up due to the move).
- Storage charges except those incurred in transit and for foreign moves.

No double deduction. You cannot take a moving expense deduction and a business expense deduction for the same expenses. You must decide if your expenses are deductible as moving expenses or as business expenses. For example, expenses you have for travel, meals, and lodging while temporarily working at a place away from your regular place of work may be deductible as business expenses if you are considered away from home on business. In most cases, your work at a single location is considered temporary if it is realistically expected to last (and does in fact last) for one year or less.

See Publication 463, Travel, Entertainment, Gift, and Car Expenses, for information on deducting your business expenses.

## Reimbursements

This section explains how to report a reimbursement (including advances and allowances) on your tax return. It covers reimbursements for any of your moving expenses discussed in this publication. It also explains the types of reimbursements on which your employer must withhold income, social security, and Medicare taxes.

## Types of Reimbursement Plans

If you receive a reimbursement for your moving expenses, how you report this amount and your expenses depends on whether the reimbursement is paid to you under an accountable plan or a nonaccountable plan. For a quick overview of how to report your reimbursement and moving expenses, see <a href="Table 2">Table 2</a> in the section on How and When To Report, later.

Your employer should tell you what method of reimbursement is used and what records are required.

#### **Accountable Plans**

To be an accountable plan, your employer's reimbursement arrangement must require you to meet all three of the following rules.

- Your expenses must have a business connection –
  that is, you must have paid or incurred deductible expenses while performing services as an employee of
  your employer. Two examples of this are the reasonable expenses of moving your possessions from your
  former home to your new home, and traveling from
  your former home to your new home.
- You must adequately account to your employer for these expenses within a reasonable period of time.
- You must return any excess reimbursement or allowance within a reasonable period of time.

Adequate accounting. You adequately account for your moving expenses by giving your employer documentation of those expenses, such as a statement of expense, an account book, a diary, or a similar record in which you entered each expense at or near the time you had it. Documentation includes receipts, canceled checks, and bills.

Reasonable period of time. What constitutes a "reasonable period of time" depends on the facts and circumstances of your situation. However, regardless of the facts and circumstances, actions that take place within the times specified in the following list will be treated as taking place within a reasonable period of time.

- You receive an advance within 30 days of the time you have an expense.
- You adequately account for your expenses within 60 days after they were paid or incurred.
- You return any excess reimbursement within 120 days after the expense was paid or incurred.
- You are given a periodic statement (at least quarterly) that asks you to either return or adequately account for outstanding advances and you comply within 120 days of the statement.

**Excess reimbursement.** This includes any amount you are paid (including advances and allowances) that is more than the moving expenses that you adequately accounted for to your employer within a reasonable period of time.

Returning excess reimbursements. You must be required to return any excess reimbursement for your moving expenses to the person paying the reimbursement. Excess reimbursement includes any amount for which you did not adequately account within a reasonable period of time. For example, if you received an advance and you did not spend all the money on deductible moving expenses, or you do not have proof of all your expenses, you have an excess reimbursement.

You meet accountable plan rules. If for all reimbursements you meet the three rules for an accountable plan (listed earlier), your employer should not include any reimbursements of expenses in your income in box 1 of your

Form W-2, Wage and Tax Statement. Instead, your employer should include the reimbursements in box 12 of your Form W-2.

**Example.** You lived in Boston and accepted a job in Atlanta. Under an accountable plan, your employer reimbursed you for your actual traveling expenses from Boston to Atlanta and the cost of moving your furniture to Atlanta.

Your employer will include the reimbursement on your Form W-2, box 12, with Code P. If your moving expenses are more than your reimbursement, you may be able to deduct your additional expenses (see <u>How and When To Report</u>, later).

You do not meet accountable plan rules. You may be reimbursed by your employer, but you may not meet all three rules for part of your expenses.

If your deductible expenses are reimbursed under an otherwise accountable plan but you do not return, within a reasonable period, any reimbursement of expenses for which you did not adequately account, then only the amount for which you did adequately account is considered as paid under an accountable plan. The remaining expenses are treated as having been reimbursed under a nonaccountable plan (discussed below).

Reimbursement of nondeductible expenses. You may be reimbursed by your employer for moving expenses, some of which are deductible expenses and some of which are not deductible. The reimbursements you receive for the nondeductible expenses and any allowances for miscellaneous or unspecified expenses are treated as paid under a nonaccountable plan (see below) and are included in your income. If you are reimbursed by your employer for the taxes you must pay (including social security and Medicare taxes) because you have received taxable moving expense reimbursements, you must pay tax on this reimbursement as well, and it is treated as paid under a nonaccountable plan.

#### **Nonaccountable Plans**

A nonaccountable plan is a reimbursement arrangement that does not meet the three rules listed earlier under *Accountable Plans*.

In addition, the following payments will be treated as paid under a nonaccountable plan.

- Excess reimbursements you fail to return to your employer.
- Reimbursements of nondeductible expenses. See <u>Reimbursement of nondeductible expenses</u>, earlier.

If an arrangement pays for your moving expenses by reducing your wages, salary, or other pay, the amount of the reduction will be treated as a payment made under a non-accountable plan. This is because you are entitled to receive the full amount of your pay regardless of whether you had any moving expenses.

If you are not sure if the moving expense reimbursement arrangement is an accountable or nonaccountable plan, ask your employer.

Your employer will add the amount of any reimbursement paid to you under a nonaccountable plan to your wages, salary, or other pay. Your employer will report the total in box 1 of your Form W-2.

**Example.** To get you to work in another city, your new employer reimburses you under an accountable plan for the \$7,500 loss on the sale of your home. Because this is a reimbursement of a nondeductible expense, it is treated as paid under a nonaccountable plan and must be included as income in box 1 of your Form W-2.

## **Uniform Relocation Assistance and Real Property Acquisition Policies Act of 1970**

Do not include in income any moving expense payment you received under the Uniform Relocation Assistance and Real Property Acquisition Policies Act of 1970. These payments are made to persons displaced from their homes, businesses, or farms by federal projects.

## Tax Withholding and Estimated Tax

Your employer must withhold income, social security, and Medicare taxes from reimbursements and allowances paid to you that are included in your income. See Reimbursements included in income, later.

Reimbursements excluded from income. Your employer should not include in your wages reimbursements paid under an accountable plan (explained earlier) for moving expenses that you:

- Could deduct if you had paid or incurred them, and
- Did not deduct in an earlier year.

These reimbursements are fringe benefits excludable from your income as qualified moving expense reimbursements. Your employer should report these reimbursements on your Form W-2, box 12, with Code P.



You cannot claim a moving expense deduction for expenses covered by reimbursements exclu-CAUTION ded from income (see Accountable Plans under Types of Reimbursement Plans, earlier).

Expenses deducted in earlier year. If you receive a reimbursement this year for moving expenses deducted in an earlier year, and the reimbursement is not included as wages in box 1 of your Form W-2, you must include the reimbursement in income on Form 1040, line 21. Your employer should show the amount of your reimbursement in box 12 of your Form W-2.

Reimbursements included in income. Your employer must include in your income any reimbursements made (or treated as made) under a nonaccountable plan, even though they are for deductible moving expenses. See Nonaccountable Plans under Types of Reimbursement Plans, earlier. Your employer also must include in your gross income as wages any reimbursements of, or payments for, nondeductible moving expenses. This includes amounts your employer reimbursed you under an accountable plan (explained earlier) for meals, househunting trips, and real estate expenses. It also includes reimbursements that exceed your deductible expenses and that you do not return to your employer.

Reimbursement for deductible and nondeductible expenses. If your employer reimburses you for both deductible and nondeductible moving expenses, your employer must determine the amount of the reimbursement that is not taxable and not subject to withholding. Your employer must treat any remaining amount as taxable wages and withhold income, social security, and Medicare taxes.

Amount of income tax withheld. If the reimbursements or allowances you receive are taxable, the amount of income tax your employer will withhold depends on several factors. It depends in part on whether income tax is withheld from your regular wages, on whether the reimbursements and allowances are added to your regular wages, and on any information you have given to your employer on Form W-4, Employee's Withholding Allowance Certifi-

Your employer can treat your reimbursements as supplemental wages and not include the reimbursements and allowances in your regular wages. The employer can withhold income tax on supplemental wages at a flat rate which may be different from your regular tax rate.

Estimated tax. If you must make estimated tax payments, you need to take into account any taxable reimbursements and deductible moving expenses in figuring your estimated tax. For details about estimated taxes, see Publication 505, Tax Withholding and Estimated Tax.

## **How and When To Report**

This section explains how and when to report your moving expenses and any reimbursements or allowances you received for your move. For a quick overview, see Table 2, later.

### Form 3903

Use Form 3903 to figure your moving expense deduction. Use a separate Form 3903 for each move for which you are deducting expenses.

Do not file Form 3903 if all of the following apply.

- You moved to a location outside the United States in an earlier year.
- You are claiming only storage fees while you were away from the United States.
- Any amount your employer paid for the storage fees is included as wages in box 1 of your Form W-2.

**Publication 521 (2013)** 

Table 2. Reporting Your Moving Expenses and Reimbursements

IF your Form W-2 shows	AND you have	THEN
your reimbursement reported only in box 12 with code P	moving expenses greater than the amount in box 12	file Form 3903 showing all allowable expenses* and reimbursements.
your reimbursement reported only in box 12 with code P	moving expenses equal to the amount in box 12	do not file Form 3903.
your reimbursement divided between box 12 and box 1	moving expenses greater than the amount in box 12	file Form 3903 showing all allowable expenses,* but only the reimbursements reported in box 12 of Form W-2.
your entire reimbursement reported as wages in box 1	moving expenses	file Form 3903 showing all allowable expenses,* but do not show any reimbursements.
no reimbursement	moving expenses	file Form 3903 showing all allowable expenses.*

<sup>\*</sup> See <u>Deductible Moving Expenses</u>, earlier, for allowable expenses.

Instead, enter the storage fees (after the reduction for the part that is allocable to excluded income) on Form 1040, line 26, and enter "Storage" on the dotted line next to the amount.

If you meet the special rules for members of the Armed Forces, see <u>How to complete Form 3903 for members of the Armed Forces</u> under <u>Members of the Armed Forces</u>, later.

Completing Form 3903. Complete *Worksheet 1*, earlier, or the *Distance Test Worksheet* in the instructions for Form 3903 to see whether you meet the distance test. If so, complete lines 1 through 3 of the form using your actual expenses (except, if you use your own car, you can figure expenses based on the standard mileage rate, instead of actual amounts for gas and oil). Enter on line 4 the total amount of your moving expense reimbursement that was excluded from your wages. This excluded amount should be identified on Form W-2, box 12, with code P.

**Expenses greater than reimbursement.** If line 3 is more than line 4, subtract line 4 from line 3 and enter the result on line 5 and on Form 1040, line 26. This is your moving expense deduction.

**Expenses equal to or less than reimbursement.** If line 3 is equal to or less than line 4, you have no moving expense deduction. Subtract line 3 from line 4 and, if the result is more than zero, include it as income on Form 1040, line 7.

**Where to deduct.** Deduct your moving expenses on Form 1040, line 26. The amount of moving expenses you can deduct is shown on Form 3903, line 5.



You cannot deduct moving expenses on Form 1040EZ or Form 1040A.

## When To Deduct Expenses

You may have a choice of when to deduct your moving expenses.

**Expenses not reimbursed.** If you were not reimbursed, deduct your moving expenses in the year you paid or incurred the expenses.

**Example.** In December 2012, your employer transferred you to another city in the United States, where you still work. You are single and were not reimbursed for your moving expenses. In 2012, you paid for moving your furniture and deducted these expenses on your 2012 tax return. In January 2013, you paid for travel to the new city. You can deduct these additional expenses on your 2013 tax return.

**Expenses reimbursed.** If you are reimbursed for your expenses and you use the cash method of accounting, you can deduct your expenses either in the year you paid them or in the year you received the reimbursement. If you use the cash method of accounting, you can choose to deduct the expenses in the year you are reimbursed even though you paid the expenses in a different year. See *Choosing when to deduct*, next.

If you deduct your expenses and you receive the reimbursement in a later year, you must include the reimbursement in your income on Form 1040, line 21.

**Choosing when to deduct.** If you use the cash method of accounting, which is used by most individuals,

you can choose to deduct moving expenses in the year your employer reimburses you if:

- You paid the expenses in a year before the year of reimbursement, or
- You paid the expenses in the year immediately after the year of reimbursement but by the due date, including extensions, for filing your return for the reimbursement year.

**How to make the choice.** You choose to deduct moving expenses in the year you received reimbursement by taking the deduction on your return, or amended return, for that year.



You cannot deduct any moving expenses for which you received a reimbursement that was not included in your income.

## **Illustrated Example**

Tom and Peggy Smith are married and have two children. They owned a home in Detroit where Tom worked. On February 8, 2013, Tom's employer told him that he would be transferred to San Diego as of April 10 that year. Peggy flew to San Diego on March 1 to look for a new home. She put a down payment of \$25,000 on a house being built and returned to Detroit on March 4. The Smiths sold their Detroit home for \$1,500 less than they paid for it. They contracted to have their personal effects moved to San Diego on April 3. The family drove to San Diego where they found that their new home was not finished. They stayed in a nearby motel until the house was ready on May 1. On April 10, Tom went to work in the San Diego plant where he still works.

Their records for the move show:

<ol> <li>Peggy's pre-move househunting trip:</li> </ol>	
Travel and lodging	\$ 524
2) Down payment on San Diego	Ф 524
home	. 25,000
Real estate commission paid on sale of Detroit home	. 3,500
Loss on sale of Detroit home (not including real estate commission)	. 1,500

7) Cost of temporary living expenses in San Diego:  Motel rooms \$1,450  Meals 2,280 3,730	5) Amount paid for moving personal effects (furniture, other household goods, etc.)		8,000
expenses in San Diego:       \$1,450         Motel rooms       \$2,280       3,730	Mileage (Start 14,278; End 16,478) 2,200 miles at 24 cents a mile Lodging	180	1,028
Total	expenses in San Diego: Motel rooms	. ,	3,730
	Total		\$43,282

Tom was reimbursed \$10,907 under an accountable plan. His employer gave him the following breakdown of the reimbursement that was allowed under the employer's plan.

Moving personal effects	\$ 6,800
Travel (and lodging) to San Diego	708
Travel (and lodging) for househunting trip	449
Lodging for temporary quarters	1,450
Loss on sale of home	1,500
Total reimbursement	\$10,907

The employer included this reimbursement on Tom's Form W-2 for the year. The reimbursement of allowable expenses, \$7,508 for moving household goods and travel to San Diego, was included in box 12 of Form W-2. His employer identified this amount with code P.

The employer included the balance, \$3,399 reimbursement of nonallowable expenses, in box 1 of Form W-2 with Tom's other wages. Tom must include this amount on Form 1040, line 7. The employer withholds taxes from the \$3,399, as discussed under *Reimbursement for deductible and nondeductible expenses* under *Tax Withholding and Estimated Tax*, earlier. Also, Tom's employer could have given him a separate Form W-2 for his moving expense reimbursement.

To figure his tax deduction for moving expenses, Tom enters the following amounts on Form 3903.

Item 5 — moving personal effects (line 1)	\$8,000
Item 6 — driving to San Diego (\$528 + \$180) (line 2)	708
Total tax deductible moving expenses (line 3)	\$8,708
Minus: Reimbursement included in box 12 of Form W-2 (line 4)	7,508
Tax deduction for moving expenses (line 5)	\$1,200

Tom's Form 3903 is shown, later. He also enters his deduction, \$1,200, on Form 1040, line 26.

## Form **3903**

Department of the Treasury Internal Revenue Service (99)

## **Moving Expenses**

▶ Information about Form 3903 and its instructions is available at www.irs.gov/form3903.
▶ Attach to Form 1040 or Form 1040NR.

OMB No. 1545-0074

2013

Attachment Sequence No. 170

Form **3903** (2013)

Name(s) shown on return

Your social security number

Tom and Peggy Smith 325-00-6437 Before you begin: ✓ See the Distance Test and Time Test in the instructions to find out if you can deduct your moving expenses. ✓ See Members of the Armed Forces in the instructions, if applicable. 8,000 1 Transportation and storage of household goods and personal effects (see instructions) . . . 1 2 Travel (including lodging) from your old home to your new home (see instructions). Do not include the cost of meals . . . . 2 708 8,708 Enter the total amount your employer paid you for the expenses listed on lines 1 and 2 that is not included in box 1 of your Form W-2 (wages). This amount should be shown in box 12 of your Form W-2 with code P 7,508 Is line 3 more than line 4? No. You cannot deduct your moving expenses. If line 3 is less than line 4, subtract line 3 from line 4 and include the result on Form 1040, line 7, or Form 1040NR, line 8. Yes, Subtract line 4 from line 3. Enter the result here and on Form 1040, line 26, or Form 1040NR, line 26. This is your moving expense deduction . . . . . . . . 1.200

For Paperwork Reduction Act Notice, see your tax return instructions.

Cat. No. 12490K

**Nondeductible expenses.** Of the \$43,282 expenses that Tom and Peggy incurred, the following items totaling \$34,574 (\$43,282 – \$8,708) cannot be deducted.

- Item 1 pre-move househunting expenses of \$524.
- Item 2 the \$25,000 down payment on the San Diego home. If any part of it were for payment of deductible taxes or interest on the mortgage on the house, that part would be deductible as an itemized deduction.
- Item 3 the \$3,500 real estate commission paid on the sale of the Detroit home. The commission is used to figure the gain or loss on the sale.
- Item 4 the \$1,500 loss on the sale of the Detroit home.
- Item 6 the \$320 expense for meals while driving to San Diego. (However, the lodging and car expenses are deductible.)
- Item 7 temporary living expenses of \$3,730.

## **Members of the Armed Forces**

If you are a member of the Armed Forces on active duty and you move because of a permanent change of station, you do not have to meet the distance and time tests, discussed earlier. You can deduct your unreimbursed moving expenses.

A permanent change of station includes:

- A move from your home to your first post of active duty,
- A move from one permanent post of duty to another, and
- A move from your last post of duty to your home or to a nearer point in the United States. The move must occur within one year of ending your active duty or within the period allowed under the Joint Travel Regulations.

**Spouse and dependents.** If a member of the Armed Forces dies, is imprisoned, or deserts, a permanent change of station for the spouse or dependent includes a move to:

- The place of enlistment,
- The member's, spouse's, or dependent's home of record, or
- A nearer point in the United States.

If the military moves you, your spouse, and dependents, to or from separate locations, the moves are treated as a single move to your new main job location.

Services or reimbursements provided by government. Do not include in income the value of moving and storage services provided by the government because of a permanent change of station. In general, if the total reimbursements or allowances you receive from the

government because of the move are more than your actual moving expenses, the government must include the excess in your wages on Form W-2. However, the excess portion of a dislocation allowance, a temporary lodging allowance, a temporary lodging expense, or a move-in housing allowance is not included in income and should not be included in box 1 of Form W-2.

If your reimbursements or allowances are less than your actual moving expenses, do not include the reimbursements or allowances in income. You can deduct the expenses that are more than your reimbursements. See <u>Deductible Moving Expenses</u>, earlier.

## How to complete Form 3903 for members of the Armed Forces. Take the following steps.

- Complete lines 1 through 3 of the form, using your actual expenses. Do not include any expenses for moving services provided by the government. Also, do not include any expenses that were reimbursed by an allowance you do not have to include in your income.
- 2. Enter on line 4 the total reimbursements and allowances you received from the government for the expenses claimed on lines 1 and 2. Do not include the value of moving or storage services provided by the government. Also, do not include any part of a dislocation allowance, a temporary lodging allowance, a temporary lodging expense, or a move-in housing allowance.
- 3. Complete line 5. If line 3 is more than line 4, subtract line 4 from line 3 and enter the result on line 5 and on Form 1040, line 26. This is your moving expense deduction. If line 3 is equal to or less than line 4, you do not have a moving expense deduction. Subtract line 3 from line 4 and, if the result is more than zero, enter it on Form 1040, line 7.

If the military moves you, your spouse and dependents, to or from different locations, treat these moves as a single move.



Do not deduct any expenses for moving or storage services provided by the government.

## **How To Get Tax Help**

Go online, use a smart phone, call or walk in to an office near you. Whether it's help with a tax issue, preparing your tax return or picking up a free publication or form, get the help you need the way you want it.

Free help with your tax return. Free help in preparing your return is available nationwide from IRS-certified volunteers. The Volunteer Income Tax Assistance (VITA) program is designed to help low-to-moderate income, elderly, persons with disabilities, and limited English proficient taxpayers. The Tax Counseling for the Elderly (TCE) program is designed to assist taxpayers age 60 and older with their tax returns. Most VITA and TCE sites offer free electronic filing and all volunteers will let you know about

credits and deductions you may be entitled to claim. Some VITA and TCE sites provide taxpayers the opportunity to prepare their return with the assistance of an IRS-certified volunteer. To find the nearest VITA or TCE site, visit IRS.gov or call 1-800-906-9887.

As part of the TCE program, AARP offers the Tax-Aide counseling program. To find the nearest AARP Tax-Aide site, visit AARP's website at <a href="https://www.aarp.org/money/taxaide">www.aarp.org/money/taxaide</a> or call 1-888-227-7669.

For more information on these programs, go to IRS.gov and enter "VITA" in the search box.



**Internet.** IRS.gov and IRS2Go are ready when you are — every day, every night, 24 hours a day, 7 days a week.

- Apply for an Employer Identification Number (EIN). Go to IRS.gov and enter <u>Apply for an EIN</u> in the search box.
- Request an Electronic Filing PIN by going to IRS.gov and entering Electronic Filing PIN in the search box.
- Check the status of your 2013 refund with Where's My Refund? Go to IRS.gov or the IRS2Go app, and click on Where's My Refund? You'll get a personalized refund date as soon as the IRS processes your tax return and approves your refund. If you e-file, your refund status is usually available within 24 hours after the IRS receives your tax return or 4 weeks after you've mailed a paper return.
- Check the status of your amended return. Go to IRS.gov and enter <u>Where's My Amended Return</u> in the search box.
- Download forms, instructions, and publications, including some accessible versions.
- Order free transcripts of your tax returns or tax account using the Order a Transcript tool on IRS.gov or IRS2Go. Tax return and tax account transcripts are generally available for the current year and past three years.
- Figure your income tax withholding with the <u>IRS</u>
   <u>Withholding Calculator</u> on IRS.gov. Use it if you've
   had too much or too little withheld, your personal sit uation has changed, you're starting a new job or you
   just want to see if you're having the right amount withheld
- Determine if you might be subject to the Alternative Minimum Tax by using the <u>Alternative Minimum Tax</u> <u>Assistant</u> on IRS.gov.
- Locate the nearest Taxpayer Assistance Center using the <u>Office Locator</u> tool on IRS.gov or IRS2Go. Stop by most business days for face-to-face tax help, no appointment necessary — just walk in. An employee can explain IRS letters, request adjustments to your tax account or help you set up a payment plan. Before you visit, check the <u>Office Locator</u> for the address, phone number, hours of operation and the services provided. If you have an ongoing tax account problem or a special need, such as a disability, you can request an appointment. Call the local number listed in

the Office Locator, or look in the phone book under *United States Government, Internal Revenue Service*.

- Locate the nearest volunteer help site with the <u>VITA Locator Tool</u> on IRS.gov. Low-to-moderate income, elderly, persons with disabilities, and limited English proficient taxpayers can get free help with their tax return from the nationwide Volunteer Income Tax Assistance (VITA) program. The Tax Counseling for the Elderly (TCE) program helps taxpayers 60 and older with their tax returns. Most VITA and TCE sites offer free electronic filing and some provide IRS-certified volunteers who can help prepare your tax return. AARP offers the Tax-Aide counseling program as part of the TCE program. Visit AARP's website to find the nearest Tax-Aide location.
- Research your tax questions.
- Search publications and instructions by topic or keyword.
- Read the Internal Revenue Code, regulations, or other official guidance.
- Read Internal Revenue Bulletins.
- Sign up to receive local and national tax news by email.



**Phone.** You can call the IRS, or you can carry it in your pocket with the IRS2Go app on your smart phone or tablet.

- Download the free IRS2Go mobile app from the iTunes app store or from Google Play. Use it to watch the IRS YouTube channel, get IRS news as soon as it's released to the public, order transcripts of your tax returns or tax account, check your refund status, subscribe to filing season updates or daily tax tips, and follow the IRS Twitter news feed, @IRSnews, to get the latest federal tax news, including information about tax law changes and important IRS programs.
- Call to locate the nearest volunteer help site,
   1-800-906-9887. Low-to-moderate income, elderly,
   persons with disabilities, and limited English proficient
   taxpayers can get free help with their tax return from
   the nationwide Volunteer Income Tax Assistance
   (VITA) program. The Tax Counseling for the Elderly
   (TCE) program helps taxpayers 60 and older with their
   tax returns. Most VITA and TCE sites offer free electronic filing. Some VITA and TCE sites provide
   IRS-certified volunteers who can help prepare your
   tax return. Through the TCE program, AARP offers the
   Tax-Aide counseling program; call 1-888-227-7669 to
   find the nearest Tax-Aide location.
- Call to check the status of your 2013 refund,
   1-800-829-1954 or 1-800-829-4477. The automated
   Where's My Refund? information is available 24 hours
   a day, 7 days a week. If you e-file, your refund status
   is usually available within 24 hours after the IRS receives your tax return or 4 weeks after you've mailed a
   paper return. Before you call, have your 2013 tax return handy so you can provide your social security

- number, your filing status, and the exact whole dollar amount of your refund. Where's My Refund? can give you a personalized refund date as soon as the IRS processes your tax return and approves your refund. Where's My Refund? includes information for the most recent return filed in the current year and does not include information about amended returns.
- Call the Amended Return Hotline, 1-866-464-2050, to check the status of your amended return.
- Call to order forms, instructions and publications, 1-800-TAX-FORM (1-800-829-3676) to order current-year forms, instructions and publications, and prior-year forms and instructions (limited to 5 years). You should receive your order within 10 business days.
- Call to order transcripts of your tax returns or tax account, 1-800-908-9946. Follow the prompts to provide your Social Security Number or Individual Taxpayer Identification Number, date of birth, street address and ZIP code.
- Call for TeleTax topics, 1-800-829-4477, to listen to pre-recorded messages covering various tax topics.
- Call to ask tax questions, 1-800-829-1040.
- Call using TTY/TDD equipment, 1-800-829-4059 to ask tax questions or order forms and publications. The TTY/TDD telephone number is for people who are deaf, hard of hearing, or have a speech disability. These individuals can also contact the IRS through relay services such as the Federal Relay Service available at www.gsa.gov/fedrelay.



**Walk-in.** You can find a selection of forms, publications and services — in-person, face-to-face.

- Products. You can walk in to some post offices, libraries, and IRS offices to pick up certain forms, instructions, and publications. Some IRS offices, libraries, and city and county government offices have a collection of products available to photocopy from reproducible proofs.
- Services. You can walk in to your local TAC most business days for personal, face-to-face tax help. An employee can explain IRS letters, request adjustments to your tax account, or help you set up a payment plan. If you need to resolve a tax problem, have questions about how the tax law applies to your individual tax return, or you are more comfortable talking with someone in person, visit your local TAC where you can talk with an IRS representative face-to-face. No appointment is necessary—just walk in. Before visiting, check <a href="www.irs.gov/localcontacts">www.irs.gov/localcontacts</a> for hours of operation and services provided.

Page 16 Publication 521 (2013)



Mail. You can send your order for forms, instructions, and publications to the address below. You should receive a response within 10 business days after your request is received.

Internal Revenue Service 1201 N. Mitsubishi Motorway Bloomington, IL 61705-6613

The Taxpayer Advocate Service Is Here to Help You. The Taxpayer Advocate Service (TAS) is your voice at the

IRS. Our job is to ensure that every taxpayer is treated fairly and that you know and understand your rights.

What can TAS do for you? We can offer you free help with IRS problems that you can't resolve on your own. We know this process can be confusing, but the worst thing you can do is nothing at all! TAS can help if you can't resolve your tax problem and:

- Your problem is causing financial difficulties for you, your family, or your business.
- You face (or your business is facing) an immediate threat of adverse action.
- You've tried repeatedly to contact the IRS but no one has responded, or the IRS hasn't responded by the date promised.

If you qualify for our help, you'll be assigned to one advocate who'll be with you at every turn and will do everything possible to resolve your problem. Here's why we can help:

 TAS is an independent organization within the IRS. Our advocates know how to work with the IRS.

- Our services are free and tailored to meet your needs.
- We have offices in every state, the District of Columbia, and Puerto Rico.

How can you reach us? If you think TAS can help you, call your local advocate, whose number is in your local directory and at www.irs.gov/advocate, or call us toll-free at 1-877-777-4778.

How else does TAS help taxpayers? TAS also works to resolve large-scale, systemic problems that affect many taxpayers. If you know of one of these broad issues, please report it to us through our Systemic Advocacy Management System at www.irs.gov/sams.

Low Income Taxpayer Clinics. Low Income Taxpayer Clinics (LITCs) serve individuals whose income is below a certain level and need to resolve tax problems such as audits, appeals, and tax collection disputes. Some clinics can provide information about taxpayer rights and responsibilities in different languages for individuals who speak **English** as а second language. Visit www.TaxpayerAdvocate.irs.gov or see IRS Publication 4134, Low Income Taxpayer Clinic List.

#### Index



To help us develop a more useful index, please let us know if you have ideas for index entries. See "Comments and Suggestions" in the "Introduction" for the ways you can reach us.

## Α

Absence, temporary 5, 6 Accountable plans 10 Address, change of 1 Adequate accounting 10 Armed Forces 2, 14

Distance test, special rule 4 Form 3903, how to complete 15 Services or reimbursements provided by government 14 Spouse and dependents 14 **Assistance** (See Tax help)

C

Change of address 1 Closely related in place 3 Closely related in time 2

#### D

Deductible moving expenses 7–9 Household goods 8 Moving to and from storage 9 Member of your household 8 Moves in U.S. 8 Moves outside U.S. 9 Moving expenses allocable to excluded foreign income 9 Personal effects 8 Moving to and from storage 9 Reasonable expenses 8 Storage expenses 8, 9 Travel by car 8 Travel expenses 8 Distance test 3 Armed Forces, special rule 4

First job 4 Illustration of (Figure A) 3 Main job location 4 Return to full-time work 4

Worksheet 1 4

## Ε

**Employees:** Time test for 5 Estimated tax 11

Excess reimbursements 10 **Excluded foreign income:** 

Moving expenses allocable to 9

**Figures** (See Tables and figures) First job 4 Form 1040:

Moving expense deduction 12 Form 3903:

Armed Forces members, how to complete 15 Completing form 12 Moving expense deduction calculation 11

Form W-2: Reimbursements 10, 11	Publications (See Tax help)	Reporting moving expenses and reimbursements (Table 2) 11
Government provided for Armed Forces members 14  Form W-4: Withholding allowance 11  Free tax services 15  Full-time work, defined 6	R Reasonable expenses 8 Reasonable period of time 10 Reimbursements 9-11 Accountable plans 10 Adequate accounting 10	Time test, satisfying for employees and self-employed persons (Table 1) 5  Tax help 15  Temporary absence 5, 6  Time test 4  Employees 5
H Help (See Tax help) Home, defined 3 Household goods 8 Moving to and from storage 9	Armed Forces members 14 Estimated tax 11 Excess 10 Excluded from income 11 Included in income 11 Nonaccountable plans 10 Nondeductible expenses 10, 11	Exceptions to 7 Full-time work 6 Joint return 6 Not yet met 6 Satisfying for employees and self-employed persons (Table 1) 5
I Important reminders 1	Reasonable period of time 10 Reporting moving expenses and reimbursements (Table 2) 11 Types of plans 9	Seasonal trade or business <u>6</u> Seasonal work <u>5</u> Self-employed persons <u>5</u> , <u>6</u> Temporary absence from work <u>5</u> , <u>6</u>
J Joint returns <u>6</u>	Reporting expenses 11  Expenses equal to or less than reimbursement 12  Expenses greater than	Travel by car 8 Travel expenses 8 TTY/TDD information 15
M Main job location: Defined 4 More than one job 4 Union members 4 Member of household 8 Members of Armed	reimbursement 12 Form 3903, deduction calculation 11 Moving expenses and reimbursements (Table 2) 11 Retirees who move to U.S. 2, 3 Permanently retired, defined 7 Return to full-time work 4	U Uniform Relocation Assistance and Real Property Acquisition Policies Act of 1970 11 Unions: Main job location of member 4
Forces (See Armed Forces) Mileage rate 1 Missing children, photographs of 1 Moves: In U.S. 8 Outside U.S. 9 To and from storage 9 Moving expenses 2, 7 (See also Who can deduct) (See also Deductible moving expenses)	Seasonal trade or business 6 Seasonal work 5 Self-employed persons: Time test: Table 1 5 Spouse of Armed Forces member 14 Standard mileage rate 1 Storage expenses 8, 9	W When to deduct expenses 12, 13 Choosing when to deduct 12 Expenses not reimbursed 12 Expenses reimbursed 12 How to make choice 13 Who can deduct 2-7 Armed Forces, members of 2 Distance test 3 Nonmilitary move within U.S. (Figure B) 5
N Nonaccountable plans 10 Nondeductible expenses 9 Reimbursements of 10, 11  P Permanently retired, defined 7	Survivors who move to U.S. 2, 3, 7 When move begins 7  Tables and figures: Distance test 3 Nonmilitary move within U.S., can	Related to start of work 2 Retirees who move to U.S. 2, 3, 7 Survivors who move to U.S. 2, 3, 7 Time test 4 Withholding 11 Worksheet: Distance test (Worksheet 1) 4
Personal effects 8 Moving to and from storage 9	you deduct expenses (Figure B) <u>5</u>	<u> </u>

Page 18 Publication 521 (2013)